

## BillyOh Keeper Overlap Apex 8ft Gable Windowless Buildings

Components Identification



For Queries and Help please call Product Support: 01636 858377

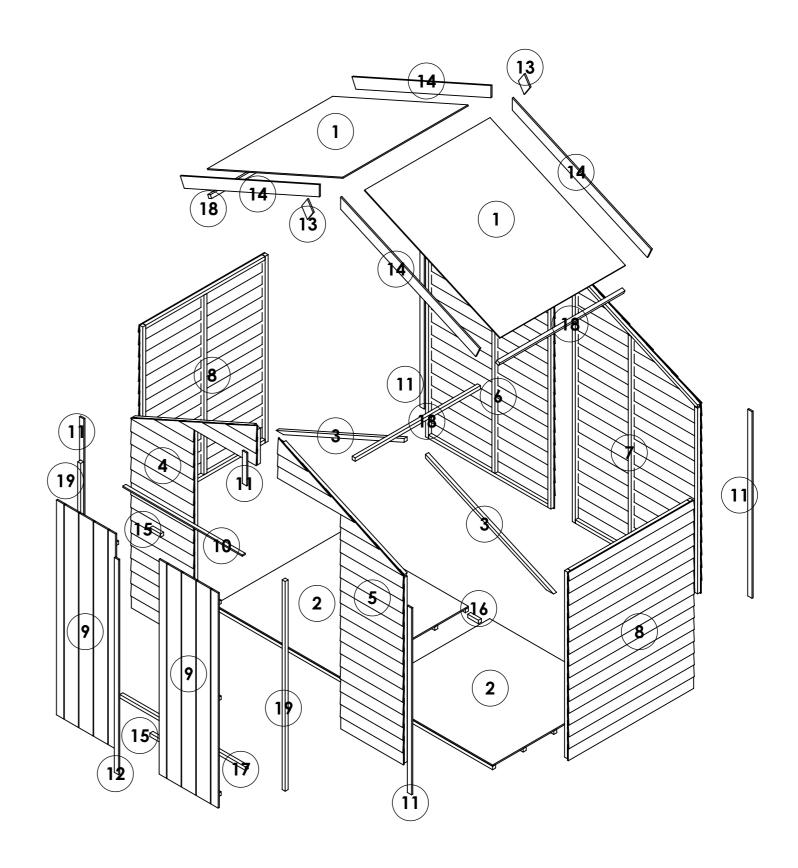




#### PROPRIETARY AND CONFIDENTIALITY

All the information contained within this document including all technical data, dimensions, shape/form and branding (inc. Trademarks, logos, etc.) Is the sole property of Kybotech Limited. The reproduction and/or disclosure to any third party of any information contained within this document is strictly prohibited. Breaches of the copyright will be dealt with on the highest level of severity with immediate legal proceedings.

ITEM NO.	Part Name - ID/Code - Name	QTY.
1	14435-Roof Apex 8mm SS W1.172xH1.385m	2
2	14594-Floor ASM Solid Sheet W1.172xH1.199m	2
3	25407-Roof Support 8ft Treated L1.31m	2
4	25419-Section OL 8ft Gable Door Left U1511 W1.172xH1.912m	1
5	25420-Section OL 8ft Gable Door Right U1511 W1.172xH1.912m	1
6	25421-Section OL 8ft Gable Plain Left U1511 W1.172xH1.912m	1
7	25422-Section OL 8ft Gable Plain Right U1511 W1.172xH1.912m	1
8	25424-Section OL 4ft Panel Plain U1511 W1.172xH1.523m	2
9	25437-Door Double 11mm TG W0.552xH1.740m	2
10	CL-1116-28RS- Door Head	1
11	CL-1511-40RS- Panel Cloak	7
12	CL-1754-40RS- Door Cloak 1740	1
13	FB-0138-90RS- Finial	2
14	FB-1422-90RS- Fascia Board	4
15	FR-0100-SQ- Door Block	2
16	FR-0100-SQ- Floor Block	2
17	FR-1172-SQ- Door Threshold	1
18	FR-1172-SQ- Purlin	3
19	FR-1698-SQ- Door Upright	2

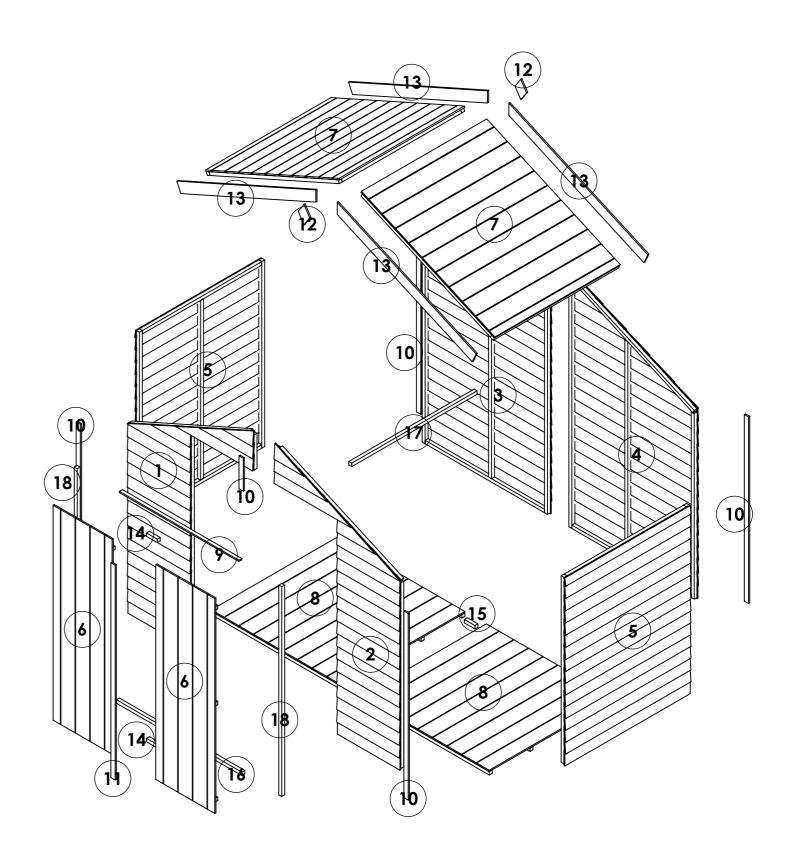


#### **OPTIONS:**

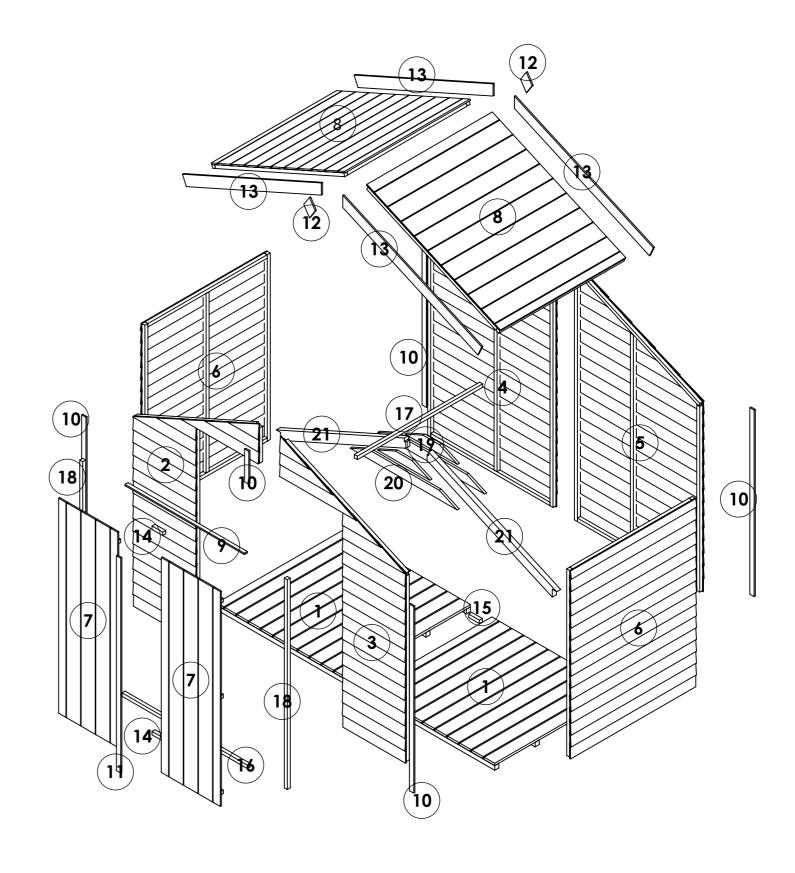
Floor: **Solid Sheet** Roof: **Solid Sheet** Truss: **Solid Sheet** 

ITEM NO.	Part Name - ID/Code - Name	QTY.
1	25419-Section OL 8ft Gable Door Left U1511 W1.172xH1.912m	1
2	25420-Section OL 8ft Gable Door Right U1511 W1.172xH1.912m	1
3	25421-Section OL 8ft Gable Plain Left U1511 W1.172xH1.912m	1
4	25422-Section OL 8ft Gable Plain Right U1511 W1.172xH1.912m	1
5	25424-Section OL 4ft Panel Plain U1511 W1.172xH1.523m	2
6	25437-Door Double 11mm TG W0.552xH1.740m	2
7	25442-Roof Apex 11mm TG W1.172xH1.366m	2
8	25453-Floor ASM 11mm TG W1.172xH1.199m	2
9	CL-1116-28RS- Door Head	1
10	CL-1511-40RS- Panel Cloak	7
11	CL-1754-40RS- Door Cloak 1740	1
12	FB-0138-90RS- Finial	2
13	FB-1422-90RS- Fascia Board	4
14	FR-0100-SQ- Door Block	2
15	FR-0100-SQ- Floor Block	2
16	FR-1172-SQ- Door Threshold	1
17	FR-1172-SQ- Purlin	1
18	FR-1698-SQ- Door Upright	2

# **OPTIONS:**



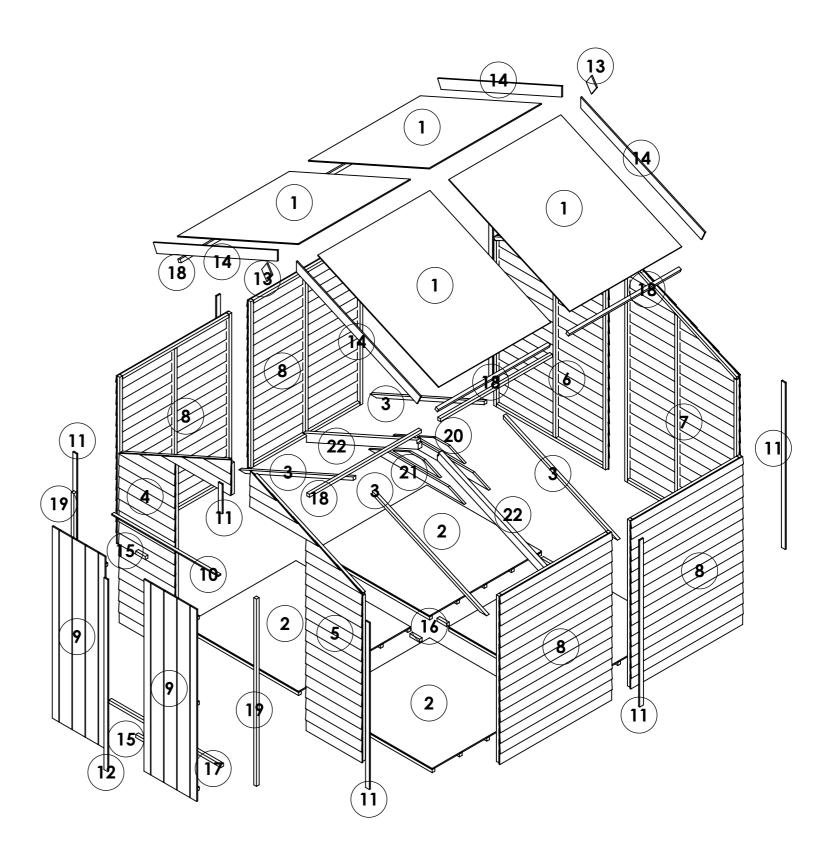
ITEM NO.	Part Name - ID/Code - Name	QTY.
1	25412-Floor ASM 19mm TG W1.172xH1.199m	2
2	25419-Section OL 8ft Gable Door Left U1511 W1.172xH1.912m	1
3	25420-Section OL 8ft Gable Door Right U1511 W1.172xH1.912m	1
4	25421-Section OL 8ft Gable Plain Left U1511 W1.172xH1.912m	1
5	25422-Section OL 8ft Gable Plain Right U1511 W1.172xH1.912m	1
6	25424-Section OL 4ft Panel Plain U1511 W1.172xH1.523m	2
7	25437-Door Double 11mm TG W0.552xH1.740m	2
8	25442-Roof Apex 11mm TG W1.172xH1.366m	2
9	CL-1116-28RS- Door Head	1
10	CL-1511-40RS- Panel Cloak	7
11	CL-1754-40RS- Door Cloak 1740	1
12	FB-0138-90RS- Finial	2
13	FB-1422-90RS- Fascia Board	4
14	FR-0100-SQ- Door Block	2
15	FR-0100-SQ- Floor Block	2
16	FR-1172-SQ- Door Threshold	1
17	FR-1172-SQ- Purlin	1
18	FR-1698-SQ- Door Upright	2
19	TR-0491-BV2	2
20	TR-1000-BV2	2
21	TR-1312-BM75	2



### **OPTIONS:**

Floor: 19mm T&G Roof: 11mm T&G

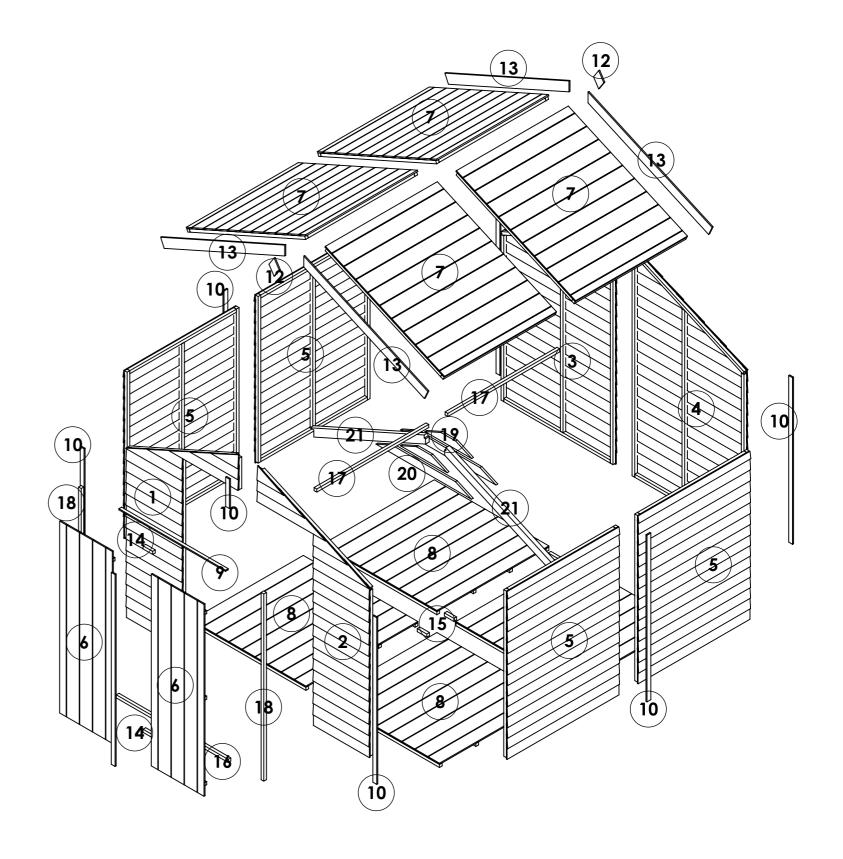
ITEM NO.	Part Name - ID/Code - Name	QTY.
1	14435-Roof Apex 8mm SS W1.172xH1.385m	4
2	14594-Floor ASM Solid Sheet W1.172xH1.199m	4
3	25407-Roof Support 8ft Treated L1.31m	4
4	25419-Section OL 8ft Gable Door Left U1511 W1.172xH1.912m	1
5	25420-Section OL 8ft Gable Door Right U1511 W1.172xH1.912m	1
6	25421-Section OL 8ft Gable Plain Left U1511 W1.172xH1.912m	1
7	25422-Section OL 8ft Gable Plain Right U1511 W1.172xH1.912m	1
8	25424-Section OL 4ft Panel Plain U1511 W1.172xH1.523m	4
9	25437-Door Double 11mm TG W0.552xH1.740m	2
10	CL-1116-28RS- Door Head	1
11	CL-1511-40RS- Panel Cloak	9
12	CL-1754-40RS- Door Cloak 1740	1
13	FB-0138-90RS- Finial	2
14	FB-1422-90RS- Fascia Board	4
15	FR-0100-SQ- Door Block	2
16	FR-0100-SQ- Floor Block	4
17	FR-1172-SQ- Door Threshold	1
18	FR-1172-SQ- Purlin	6
19	FR-1698-SQ- Door Upright	2
20	TR-0491-BV2	2
21	TR-1000-BV2	2
22	TR-1312-BM75	2



#### **OPTIONS:**

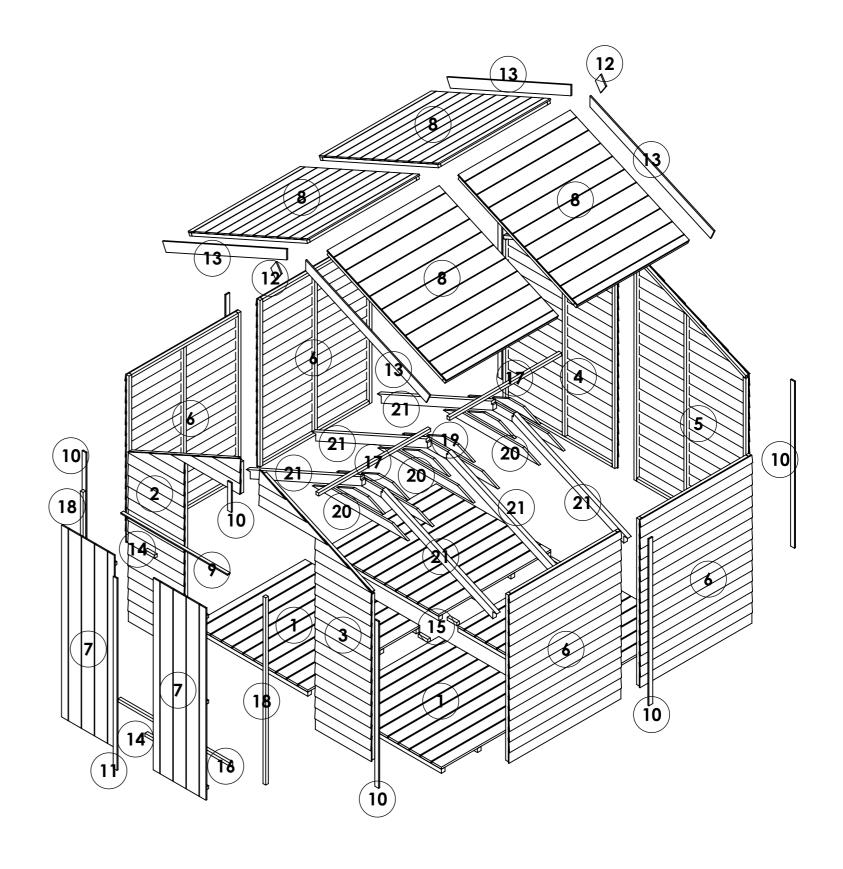
Floor: **Solid Sheet** Roof: **Solid Sheet** Truss: **Solid Sheet** 

ITEM NO.	Part Name - ID/Code - Name	QTY.
1	25419-Section OL 8ft Gable Door Left U1511 W1.172xH1.912m	1
2	25420-Section OL 8ft Gable Door Right U1511 W1.172xH1.912m	1
3	25421-Section OL 8ft Gable Plain Left U1511 W1.172xH1.912m	1
4	25422-Section OL 8ft Gable Plain Right U1511 W1.172xH1.912m	1
5	25424-Section OL 4ft Panel Plain U1511 W1.172xH1.523m	4
6	25437-Door Double 11mm TG W0.552xH1.740m	2
7	25442-Roof Apex 11mm TG W1.172xH1.366m	4
8	25453-Floor ASM 11mm TG W1.172xH1.199m	4
9	CL-1116-28RS- Door Head	1
10	CL-1511-40RS- Panel Cloak	9
11	CL-1754-40RS- Door Cloak 1740	1
12	FB-0138-90RS- Finial	2
13	FB-1422-90RS- Fascia Board	4
14	FR-0100-SQ- Door Block	2
15	FR-0100-SQ- Floor Block	4
16	FR-1172-SQ- Door Threshold	1
17	FR-1172-SQ- Purlin	2
18	FR-1698-SQ- Door Upright	2
19	TR-0491-BV2	2
20	TR-1000-BV2	2
21	TR-1312-BM75	2



### **OPTIONS:**

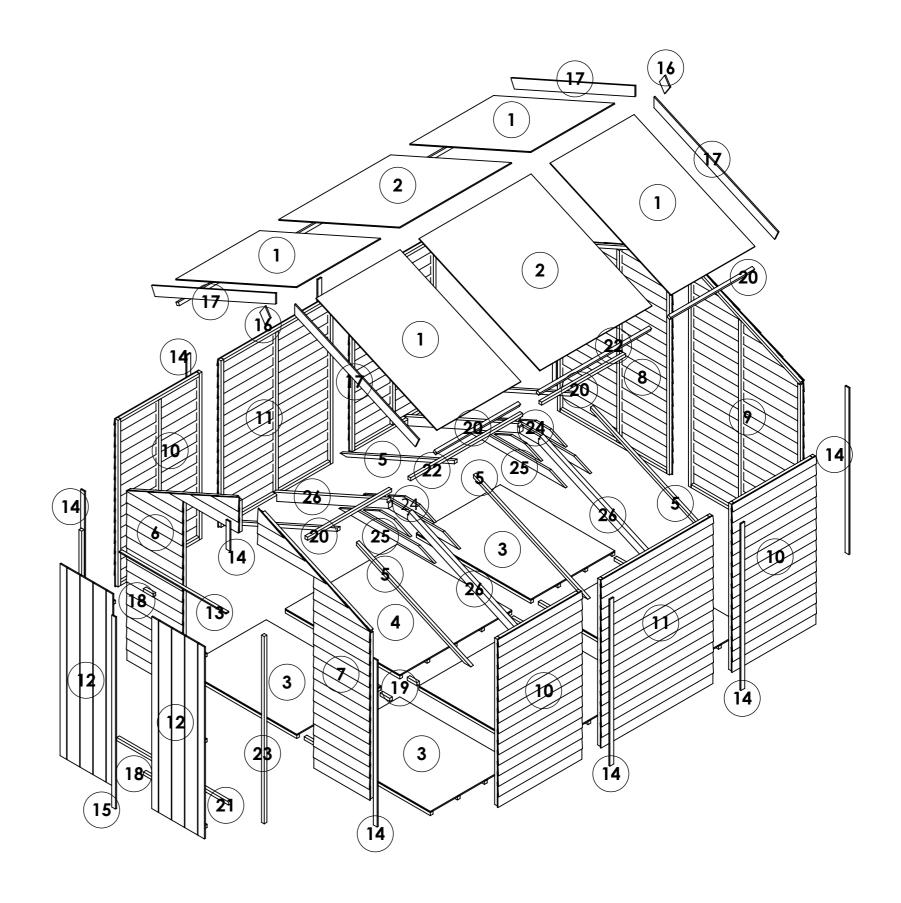
ITEM NO.	Part Name - ID/Code - Name	QTY.
1	25412-Floor ASM 19mm TG W1.172xH1.199m	4
2	25419-Section OL 8ft Gable Door Left U1511 W1.172xH1.912m	1
3	25420-Section OL 8ft Gable Door Right U1511 W1.172xH1.912m	1
4	25421-Section OL 8ft Gable Plain Left U1511 W1.172xH1.912m	1
5	25422-Section OL 8ft Gable Plain Right U1511 W1.172xH1.912m	1
6	25424-Section OL 4ft Panel Plain U1511 W1.172xH1.523m	4
7	25437-Door Double 11mm TG W0.552xH1.740m	2
8	25442-Roof Apex 11mm TG W1.172xH1.366m	4
9	CL-1116-28RS- Door Head	1
10	CL-1511-40RS- Panel Cloak	9
11	CL-1754-40RS- Door Cloak 1740	1
12	FB-0138-90RS- Finial	2
13	FB-1422-90RS- Fascia Board	4
14	FR-0100-SQ- Door Block	2
15	FR-0100-SQ- Floor Block	4
16	FR-1172-SQ- Door Threshold	1
17	FR-1172-SQ- Purlin	2
18	FR-1698-SQ- Door Upright	2
19	TR-0491-BV2	6
20	TR-1000-BV2	6
21	TR-1312-BM75	6



#### **OPTIONS:**

Floor: 19mm T&G Roof: 11mm T&G

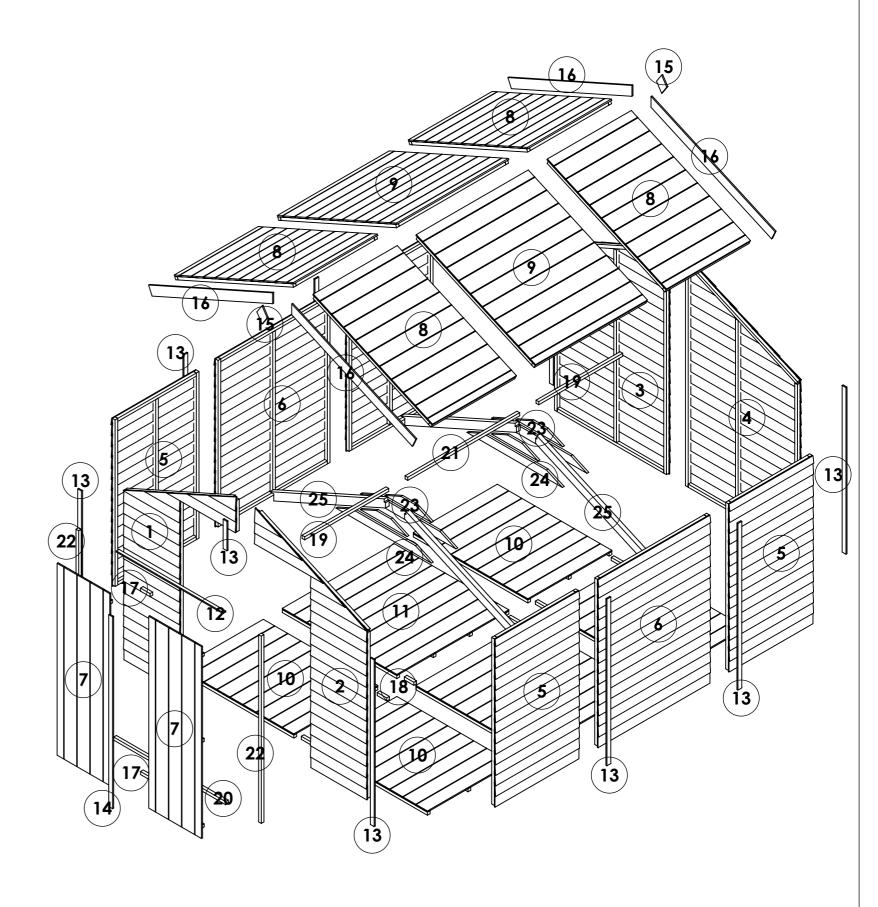
ITEM NO.	Part Name - ID/Code - Name	QTY.
1	14434-Roof Apex 8mm SS W0.879xH1.385m	4
2	14435-Roof Apex 8mm SS W1.172xH1.385m	2
3	14593-Floor ASM Solid Sheet W0.879xH1.199m	4
4	14594-Floor ASM Solid Sheet W1.172xH1.199m	2
5	25407-Roof Support 8ft Treated L1.31m	6
6	25419-Section OL 8ft Gable Door Left U1511 W1.172xH1.912m	1
7	25420-Section OL 8ft Gable Door Right U1511 W1.172xH1.912m	1
8	25421-Section OL 8ft Gable Plain Left U1511 W1.172xH1.912m	1
9	25422-Section OL 8ft Gable Plain Right U1511 W1.172xH1.912m	1
10	25423-Section OL 3ft Panel Plain U1511 W0.879xH1.523m	4
11	25424-Section OL 4ft Panel Plain U1511 W1.172xH1.523m	2
12	25437-Door Double 11mm TG W0.552xH1.740m	2
13	CL-1116-28RS- Door Head	1
14	CL-1511-40RS- Panel Cloak	11
15	CL-1754-40RS- Door Cloak 1740	1
16	FB-0138-90RS- Finial	2
17	FB-1422-90RS- Fascia Board	4
18	FR-0100-SQ- Door Block	2
19	FR-0100-SQ- Floor Block	6
20	FR-0879-SQ- Purlin	6
21	FR-1172-SQ- Door Threshold	1
22	FR-1172-SQ- Purlin	3
23	FR-1698-SQ- Door Upright	2
24	TR-0491-BV2	4
25	TR-1000-BV2	4
26	TR-1312-BM75	4



#### **OPTIONS:**

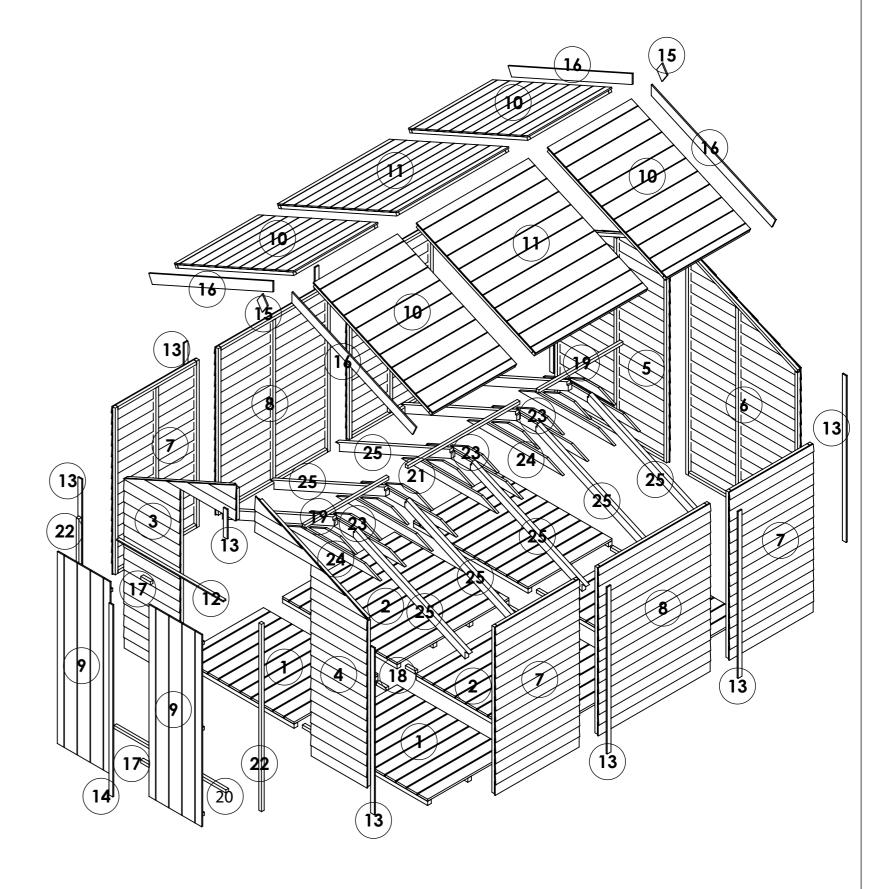
Floor: **Solid Sheet**Roof: **Solid Sheet**Truss: **Solid Sheet** 

ITEM NO.	Part Name - ID/Code - Name	QTY.
1	25419-Section OL 8ft Gable Door Left U1511 W1.172xH1.912m	1
2	25420-Section OL 8ft Gable Door Right U1511 W1.172xH1.912m	1
3	25421-Section OL 8ft Gable Plain Left U1511 W1.172xH1.912m	1
4	25422-Section OL 8ft Gable Plain Right U1511 W1.172xH1.912m	1
5	25423-Section OL 3ft Panel Plain U1511 W0.879xH1.523m	4
6	25424-Section OL 4ft Panel Plain U1511 W1.172xH1.523m	2
7	25437-Door Double 11mm TG W0.552xH1.740m	2
8	25441-Roof Apex 11mm TG W0.879xH1.366m	4
9	25442-Roof Apex 11mm TG W1.172xH1.366m	2
10	25452-Floor ASM 11mm TG W0.879xH1.199m	4
11	25453-Floor ASM 11mm TG W1.172xH1.199m	2
12	CL-1116-28RS- Door Head	1
13	CL-1511-40RS- Panel Cloak	11
14	CL-1754-40RS- Door Cloak 1740	1
15	FB-0138-90RS- Finial	2
16	FB-1422-90RS- Fascia Board	4
17	FR-0100-SQ- Door Block	2
18	FR-0100-SQ- Floor Block	6
19	FR-0879-SQ- Purlin	2
20	FR-1172-SQ- Door Threshold	1
21	FR-1172-SQ- Purlin	1
22	FR-1698-SQ- Door Upright	2
23	TR-0491-BV2	4
24	TR-1000-BV2	4
25	TR-1312-BM75	4



#### **OPTIONS:**

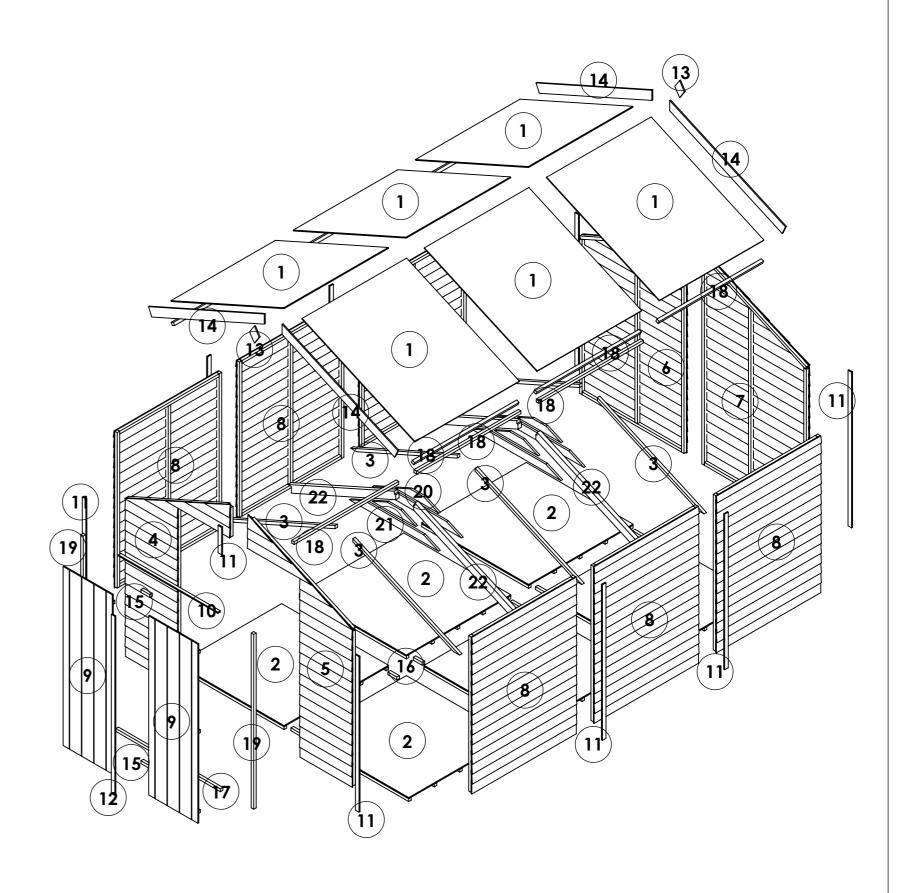
ITEM NO.	Part Name - ID/Code - Name	QTY.
1	25411-Floor ASM 19mm TG W0.879xH1.199m	4
2	25412-Floor ASM 19mm TG W1.172xH1.199m	2
3	25419-Section OL 8ft Gable Door Left U1511 W1.172xH1.912m	1
4	25420-Section OL 8ft Gable Door Right U1511 W1.172xH1.912m	1
5	25421-Section OL 8ft Gable Plain Left U1511 W1.172xH1.912m	1
6	25422-Section OL 8ft Gable Plain Right U1511 W1.172xH1.912m	1
7	25423-Section OL 3ft Panel Plain U1511 W0.879xH1.523m	4
8	25424-Section OL 4ft Panel Plain U1511 W1.172xH1.523m	2
9	25437-Door Double 11mm TG W0.552xH1.740m	2
10	25441-Roof Apex 11mm TG W0.879xH1.366m	4
11	25442-Roof Apex 11mm TG W1.172xH1.366m	2
12	CL-1116-28RS- Door Head	1
13	CL-1511-40RS- Panel Cloak	11
14	CL-1754-40RS- Door Cloak 1740	1
15	FB-0138-90RS- Finial	2
16	FB-1422-90RS- Fascia Board	4
1 <i>7</i>	FR-0100-SQ- Door Block	2
18	FR-0100-SQ- Floor Block	6
19	FR-0879-SQ- Purlin	2
20	FR-1172-SQ- Door Threshold	1
21	FR-1172-SQ- Purlin	1
22	FR-1698-SQ- Door Upright	2
23	TR-0491-BV2	10
24	TR-1000-BV2	10
25	TR-1312-BM75	10



#### **OPTIONS:**

Floor: 19mm T&G Roof: 11mm T&G

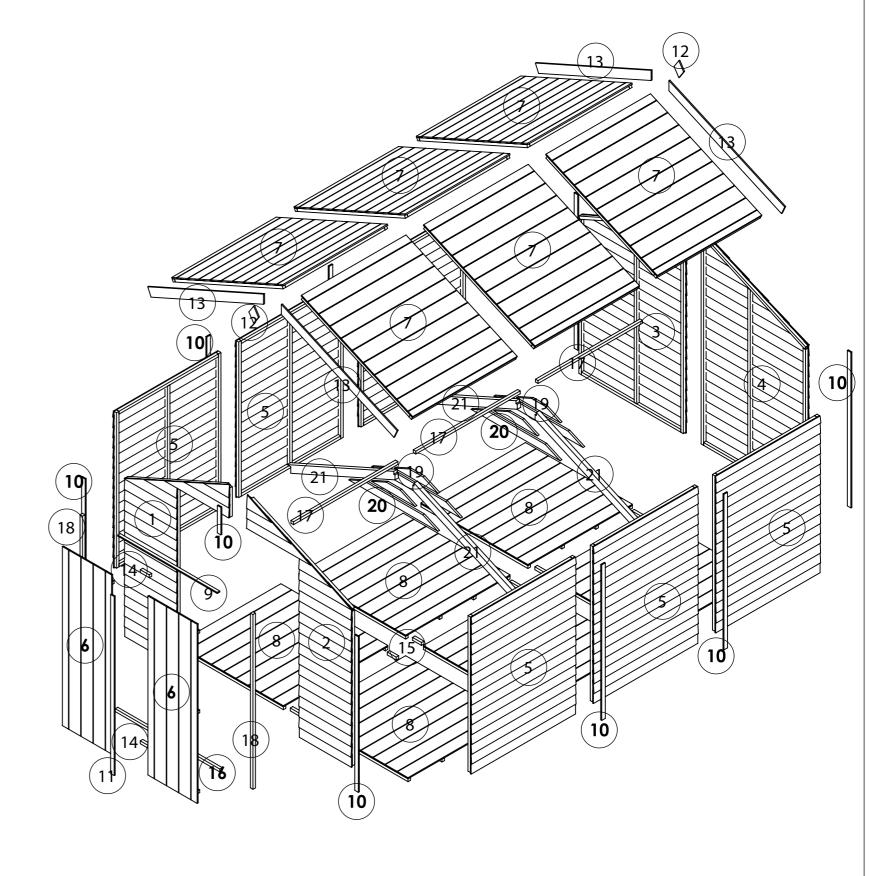
ITEM NO.	Part Name - ID/Code - Name	QTY.
1	14435-Roof Apex 8mm SS W1.172xH1.385m	6
2	14594-Floor ASM Solid Sheet W1.172xH1.199m	6
3	25407-Roof Support 8ft Treated L1.31m	6
4	25419-Section OL 8ft Gable Door Left U1511 W1.172xH1.912m	1
5	25420-Section OL 8ft Gable Door Right U1511 W1.172xH1.912m	1
6	25421-Section OL 8ft Gable Plain Left U1511 W1.172xH1.912m	1
7	25422-Section OL 8ft Gable Plain Right U1511 W1.172xH1.912m	1
8	25424-Section OL 4ft Panel Plain U1511 W1.172xH1.523m	6
9	25437-Door Double 11mm TG W0.552xH1.740m	2
10	CL-1116-28RS- Door Head	1
11	CL-1511-40RS- Panel Cloak	11
12	CL-1754-40RS- Door Cloak 1740	1
13	FB-0138-90RS- Finial	2
14	FB-1422-90RS- Fascia Board	4
15	FR-0100-SQ- Door Block	2
16	FR-0100-SQ- Floor Block	6
17	FR-1172-SQ- Door Threshold	1
18	FR-1172-SQ- Purlin	9
19	FR-1698-SQ- Door Upright	2
20	TR-0491-BV2	4
21	TR-1000-BV2	4
22	TR-1312-BM75	4



#### **OPTIONS:**

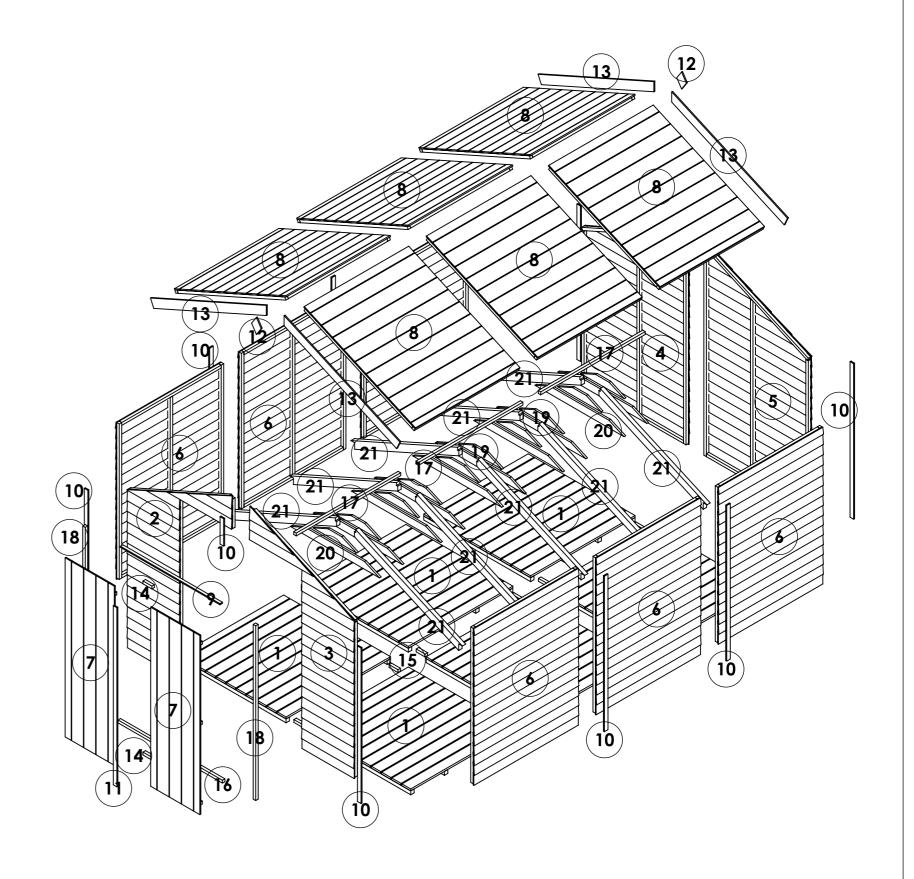
Floor: **Solid Sheet**Roof: **Solid Sheet**Truss: **Solid Sheet** 

ITEM NO.	Part Name - ID/Code - Name	QTY.
1	25419-Section OL 8ft Gable Door Left U1511 W1.172xH1.912m	1
2	25420-Section OL 8ft Gable Door Right U1511 W1.172xH1.912m	1
3	25421-Section OL 8ft Gable Plain Left U1511 W1.172xH1.912m	1
4	25422-Section OL 8ft Gable Plain Right U1511 W1.172xH1.912m	1
5	25424-Section OL 4ft Panel Plain U1511 W1.172xH1.523m	6
6	25437-Door Double 11mm TG W0.552xH1.740m	2
7	25442-Roof Apex 11mm TG W1.172xH1.366m	6
8	25453-Floor ASM 11mm TG W1.172xH1.199m	6
9	CL-1116-28RS- Door Head	1
10	CL-1511-40RS- Panel Cloak	11
11	CL-1754-40RS- Door Cloak 1740	1
12	FB-0138-90RS- Finial	2
13	FB-1422-90RS- Fascia Board	4
14	FR-0100-SQ- Door Block	2
15	FR-0100-SQ- Floor Block	6
16	FR-1172-SQ- Door Threshold	1
17	FR-1172-SQ- Purlin	3
18	FR-1698-SQ- Door Upright	2
19	TR-0491-BV2	4
20	TR-1000-BV2	4
21	TR-1312-BM75	4



### **OPTIONS:**

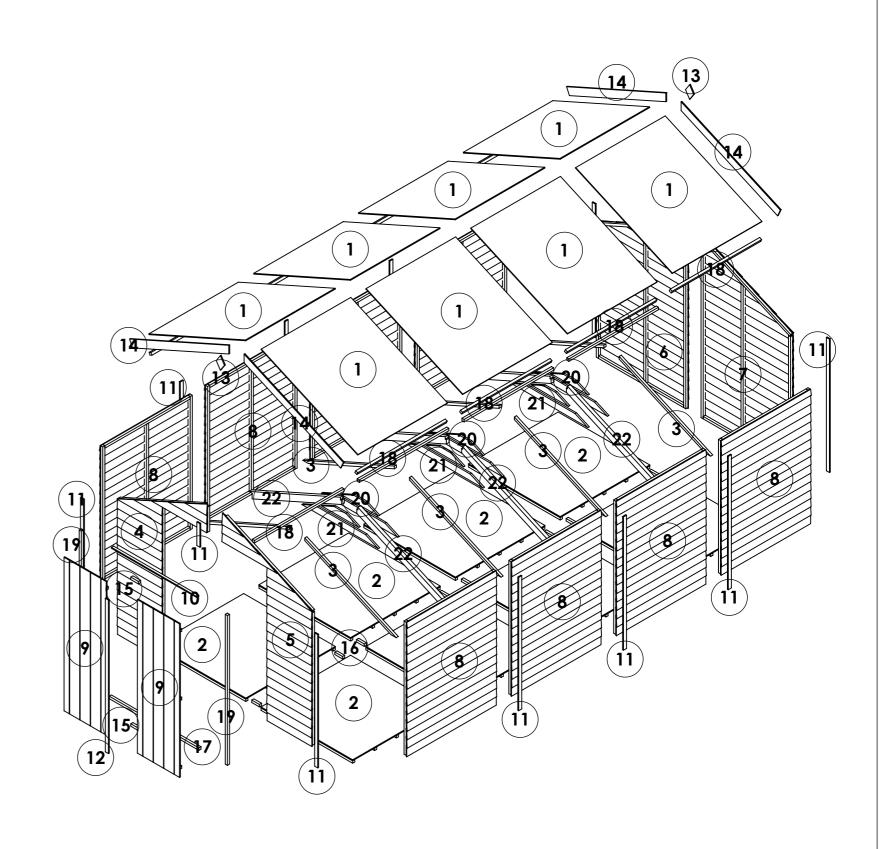
ITEM NO.	Part Name - ID/Code - Name	QTY.
1	25412-Floor ASM 19mm TG W1.172xH1.199m	6
2	25419-Section OL 8ft Gable Door Left U1511 W1.172xH1.912m	1
3	25420-Section OL 8ft Gable Door Right U1511 W1.172xH1.912m	1
4	25421-Section OL 8ft Gable Plain Left U1511 W1.172xH1.912m	1
5	25422-Section OL 8ft Gable Plain Right U1511 W1.172xH1.912m	1
6	25424-Section OL 4ft Panel Plain U1511 W1.172xH1.523m	6
7	25437-Door Double 11mm TG W0.552xH1.740m	2
8	25442-Roof Apex 11mm TG W1.172xH1.366m	6
9	CL-1116-28RS- Door Head	1
10	CL-1511-40RS- Panel Cloak	11
11	CL-1754-40RS- Door Cloak 1740	1
12	FB-0138-90RS- Finial	2
13	FB-1422-90RS- Fascia Board	4
14	FR-0100-SQ- Door Block	2
15	FR-0100-SQ- Floor Block	6
16	FR-1172-SQ- Door Threshold	1
17	FR-1172-SQ- Purlin	3
18	FR-1698-SQ- Door Upright	2
19	TR-0491-BV2	10
20	TR-1000-BV2	10
21	TR-1312-BM75	10



#### **OPTIONS:**

Floor: 19mm T&G Roof: 11mm T&G

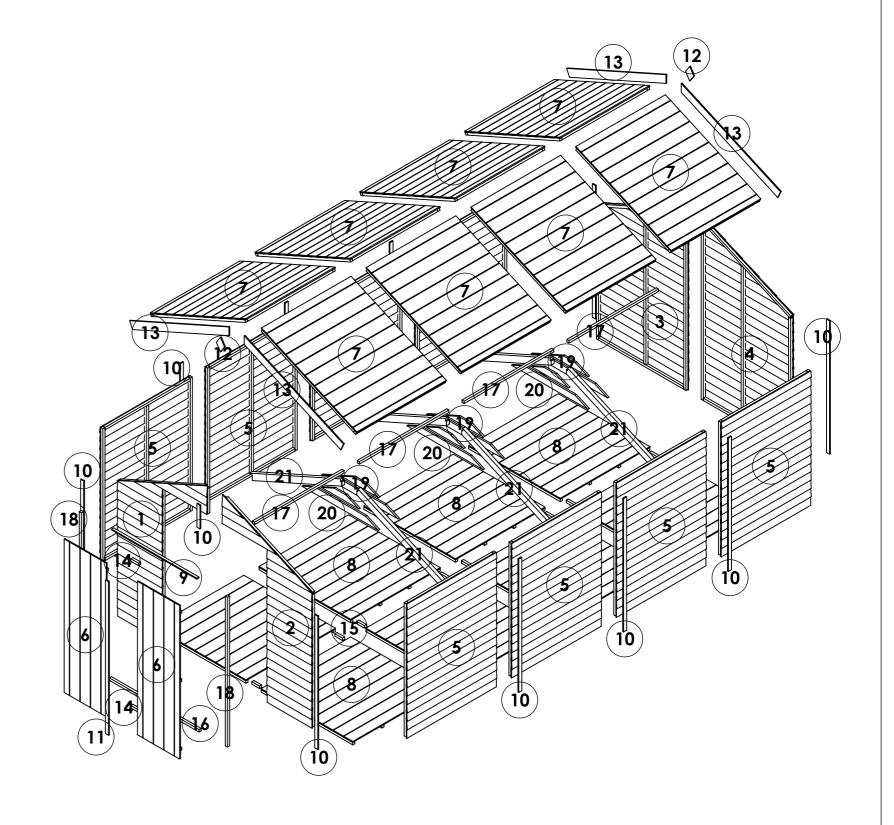
ITEM NO.	Part Name - ID/Code - Name	QTY.
1	14435-Roof Apex 8mm SS W1.172xH1.385m	8
2	14594-Floor ASM Solid Sheet W1.172xH1.199m	8
3	25407-Roof Support 8ft Treated L1.31m	8
4	25419-Section OL 8ft Gable Door Left U1511 W1.172xH1.912m	1
5	25420-Section OL 8ft Gable Door Right U1511 W1.172xH1.912m	1
6	25421-Section OL 8ft Gable Plain Left U1511 W1.172xH1.912m	1
7	25422-Section OL 8ft Gable Plain Right U1511 W1.172xH1.912m	1
8	25424-Section OL 4ft Panel Plain U1511 W1.172xH1.523m	8
9	25437-Door Double 11mm TG W0.552xH1.740m	2
10	CL-1116-28RS- Door Head	1
11	CL-1511-40RS- Panel Cloak	13
12	CL-1754-40RS- Door Cloak 1740	1
13	FB-0138-90RS- Finial	2
14	FB-1422-90RS- Fascia Board	4
15	FR-0100-SQ- Door Block	2
16	FR-0100-SQ- Floor Block	8
1 <i>7</i>	FR-1172-SQ- Door Threshold	1
18	FR-1172-SQ- Purlin	12
19	FR-1698-SQ- Door Upright	2
20	TR-0491-BV2	6
21	TR-1000-BV2	6
22	TR-1312-BM75	6



#### **OPTIONS:**

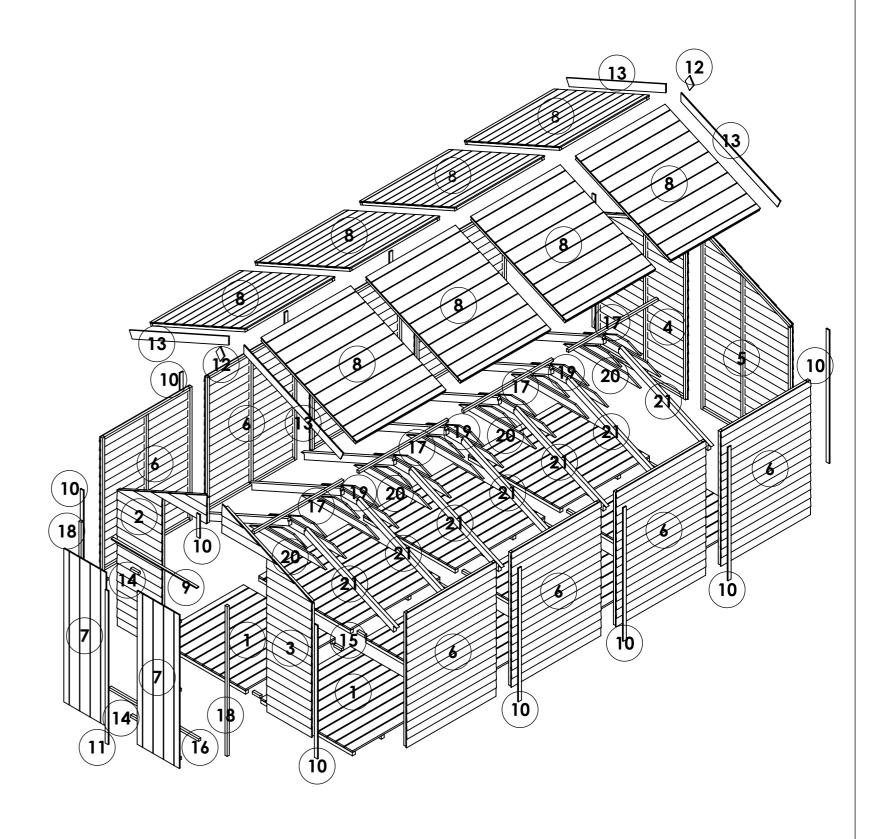
Floor: **Solid Sheet** Roof: **Solid Sheet** Truss: **Solid Sheet** 

ITEM NO.	Part Name - ID/Code - Name	QTY.
1	25419-Section OL 8ft Gable Door Left U1511 W1.172xH1.912m	1
2	25420-Section OL 8ft Gable Door Right U1511 W1.172xH1.912m	1
3	25421-Section OL 8ft Gable Plain Left U1511 W1.172xH1.912m	1
4	25422-Section OL 8ft Gable Plain Right U1511 W1.172xH1.912m	1
5	25424-Section OL 4ft Panel Plain U1511 W1.172xH1.523m	8
6	25437-Door Double 11mm TG W0.552xH1.740m	2
7	25442-Roof Apex 11mm TG W1.172xH1.366m	8
8	25453-Floor ASM 11mm TG W1.172xH1.199m	8
9	CL-1116-28RS- Door Head	1
10	CL-1511-40RS- Panel Cloak	13
11	CL-1754-40RS- Door Cloak 1740	1
12	FB-0138-90RS- Finial	2
13	FB-1422-90RS- Fascia Board	4
14	FR-0100-SQ- Door Block	2
15	FR-0100-SQ- Floor Block	8
16	FR-1172-SQ- Door Threshold	1
17	FR-1172-SQ- Purlin	4
18	FR-1698-SQ- Door Upright	2
19	TR-0491-BV2	6
20	TR-1000-BV2	6
21	TR-1312-BM75	6



### **OPTIONS:**

ITEM NO.	Part Name - ID/Code - Name	QTY.
1	25412-Floor ASM 19mm TG W1.172xH1.199m	8
2	25419-Section OL 8ft Gable Door Left U1511 W1.172xH1.912m	1
3	25420-Section OL 8ft Gable Door Right U1511 W1.172xH1.912m	1
4	25421-Section OL 8ft Gable Plain Left U1511 W1.172xH1.912m	1
5	25422-Section OL 8ft Gable Plain Right U1511 W1.172xH1.912m	1
6	25424-Section OL 4ft Panel Plain U1511 W1.172xH1.523m	8
7	25437-Door Double 11mm TG W0.552xH1.740m	2
8	25442-Roof Apex 11mm TG W1.172xH1.366m	8
9	CL-1116-28RS- Door Head	1
10	CL-1511-40RS- Panel Cloak	13
11	CL-1754-40RS- Door Cloak 1740	1
12	FB-0138-90RS- Finial	2
13	FB-1422-90RS- Fascia Board	4
14	FR-0100-SQ- Door Block	2
15	FR-0100-SQ- Floor Block	8
16	FR-1172-SQ- Door Threshold	1
17	FR-1172-SQ- Purlin	4
18	FR-1698-SQ- Door Upright	2
19	TR-0491-BV2	14
20	TR-1000-BV2	14
21	TR-1312-BM75	14



### **OPTIONS:**

Floor: 19mm T&G Roof: 11mm T&G